





Investor Seminar October 22, 2018

Efficiency: The Power of Protein

Susanne LUICK-NIJBOER
Katharina STENHOLM

Susanne Luick-Nijboer

11 years at Danone

Katharina Stenholm 1 year at Danone



VP, Global Business Leader, Program Protein Since 2017

> Regional Vice President Early Life Nutrition, Danone 2007 to 2016

Senior Vice President, Marketing and R&D, Unilever 2001 to 2007

Marketing and General Manager Positions, Unilever Ice Cream & Frozen Food 1987 to 2001 Senior Vice President, CCPO
Cycle and Procurement
Since 2017

VP, CEO / CPO SABMiller Procurement 2010 to 2017

CEO Polttimo Group 2005 to 2010

Senior positions in Marketing, Sales & RD Prior to 2005





-1 -

Progress report on €1 billion savings target

-2 -

Embedding efficiencies to secure sustainable profitable growth

Program Protein

What success looks like for Program PROTEIN



Sustainable savings by 2020

Maximizing efficiencies

Smart spending mindset

Protein Program: year 1 progress report Delivery on track



€991m

Savings identified now





20+ Clusters activated90% Spend coverage

Protein Program: year 1 progress report Delivery on track



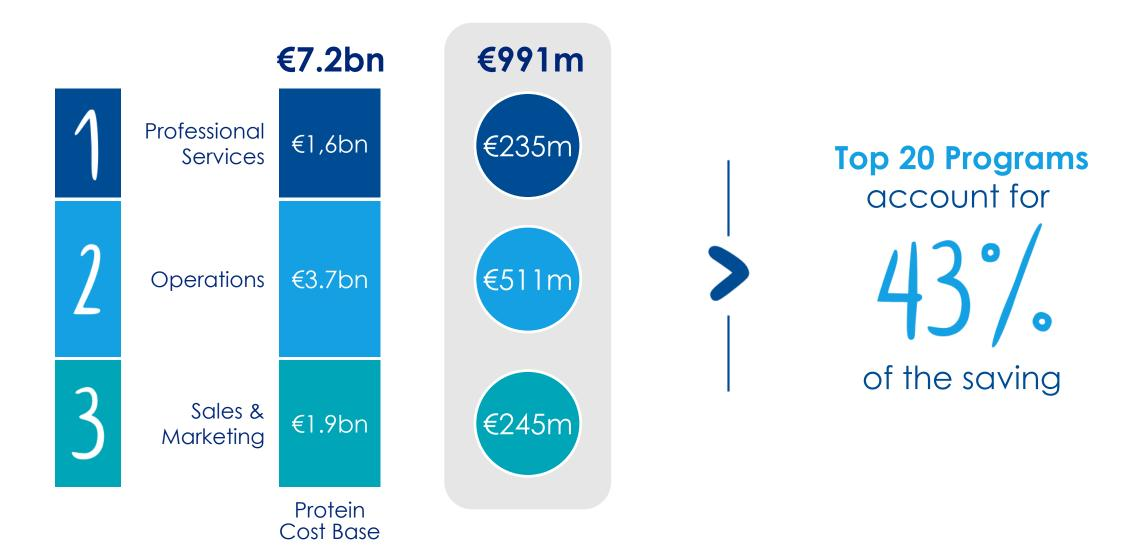
€688*m* Initiatives in delivery



2018e FY =
$$£200$$
m

Our focus and scope

Making our indirect cost base more efficient by 2020



Professional Services Delivering on our targets

2020 objective

€1.6bn

baseline

€235m target savings

~15% savings

Top Programs

35% of category savings

Internal consultancy

Review use of temporary labour

Better real estate management

Smart travel

IS-IT efficiencies

Actions

Drive global policies

Implement global practices

New tools

Strict budget controls

Drive overheads down





Operations Delivering on our targets

2020 objective

€3.7bn

€511m target savings

~15% savings

Top Programs

85% of category savings

Best-in-class warehousing

Network optimization

Inventory reduction

Ideal energy

Integrated facility management

3rd party manufacturing

Actions

Leverage expertise globally

Unleash x-category opportunities

Best practices implementation across company

Gross Margin Up





Baseline

Best-in-class warehousing Greater efficiency in logistics





Taking best-in-class warehouse practices and roll-out to all warehouses



Boost efficiency using standardized toolkits

Advanced technologies

Digital solution

Faster warehousing operations

Waste reduction

2018 saving

Purchase Power Agreement in Mexico Buying cheaper cleaner energy





Securing >70% of Danone electricity consumption from a renewable source partnering with CAC40 companies in Mexico

Global roll-out of Mexican best practice



25% price efficiency

Business sustainability – moving from high volatility to long term fix price contracts

>70% renewable electricity – aiming for 100%

-45KT of CO₂ reduction

Sales & Marketing

Capabilities for higher effectiveness

2020 objective

€1.9bn

baseline

€245m target savings

~13% savings

Top Programs

60% of category savings

Smart Topline Investments

Best-in-class advertising production

Lean POSM

Graphic chain

Digital asset management

Actions

New tools

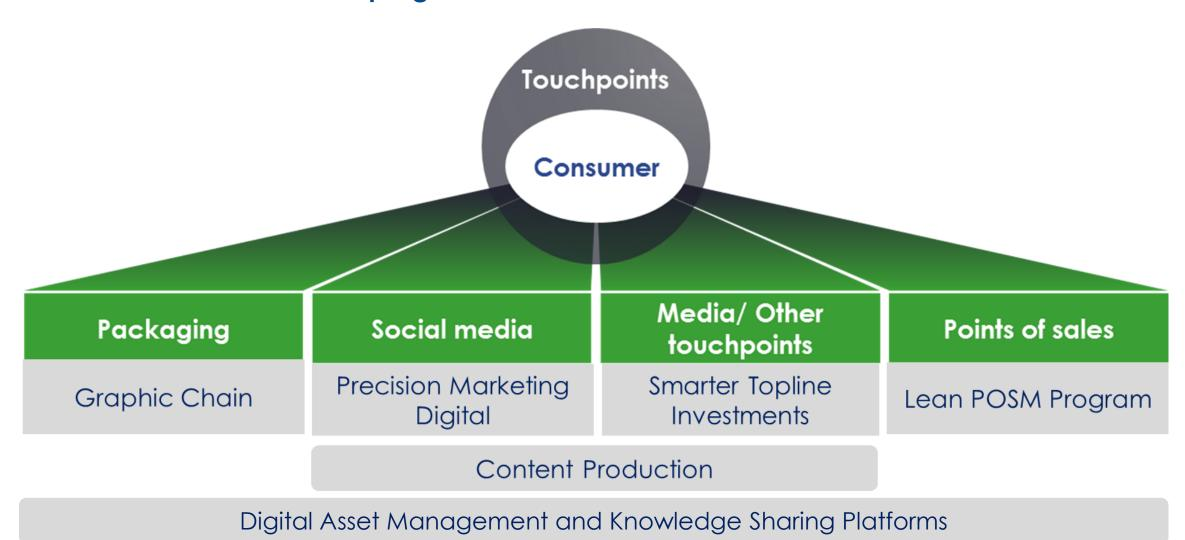
Capabilities building

Leveraging scale



Sales & Marketing

Interlinked transformational programs



Sales & Marketing Precision marketing digital





Select the best in class digital agencies to enable precision marketing with optimized content



-30% decrease in cost per useful contact
—
+40% increase in brand campaign effectiveness
—

Deeper consumer understanding

Data ownership and usage

Data science capabilities inside Danone

Benelux Cluster

Execution of global programs and driving smart spending

2018 **20M€** 2020

~70M€



Projects Portfolio Management Use of
One Danone
organization
across 13 entities

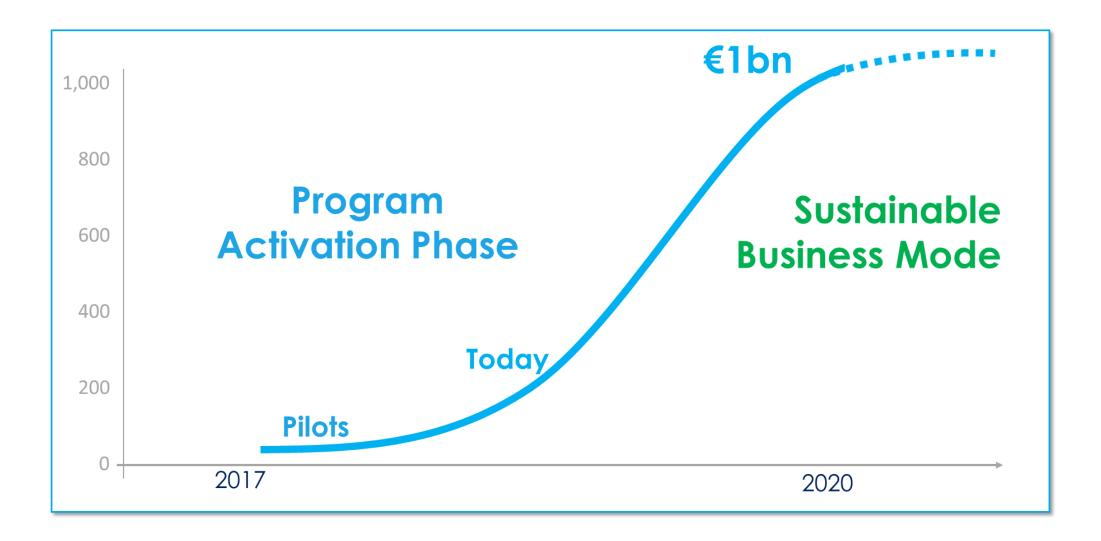




Strong transformation & change management activities

Delivering Protein Program

Transition to sustainable business practice





_1 _

Progress report on €1 billion savings target

-2 -

Embedding efficiencies to secure sustainable profitable growth

Secure value delivery

Embedding capabilities built through Protein



Support sustainable profitable growth

Repositioning procurement as a strategic business partner



Redesigning Source to Pay process

Becoming a data driven procurement organization





Opportunities for automation



Improve visibility and spend control

Avoid value leakage in the process

Allocate resources towards strategic sourcing


Improve end-user and supplier experience

Build differentiating digital capabilities

Securing the 1bn€ and unlocking future value potential Reimagining indirect cost management







streamline &



Conclusion

Securing savings to enhance value creation



Danone strategic priorities

accelerate growth

7 maximize efficiencies

3 allocate capital with discipline





Protein efficiency program

Delivering savings, enabling reinvestment in growth

_

Enhancing margins through permanent cost reduction

_

Creating a more solid and efficient procurement organization

Embedding a smart spending mindset throughout the company

Disciplined resources management



Disclaimer

- This presentation contains certain forward-looking statements concerning Danone. In some cases, you can identify these forward-looking statements by forward-looking words, such as "estimate," "expect," "anticipate," "project," "plan," "intend," "believe," "forecast," "foresee," "likely," "may," "should," "goal," "target," "might," "will," "could," "predict," "continue," "convinced," and "confident," the negative or plural of these words and other comparable terminology. Forward looking statements in this document include, but are not limited to, statements regarding Danone's operation of its business, the expected benefits of the transaction, and the future operation, direction and success of Danone's business.
- Although Danone believes its expectations are based on reasonable assumptions, these forward-looking statements are subject to numerous risks and uncertainties, which could cause actual results to differ materially from those anticipated in these forward-looking statements. For a detailed description of these risks and uncertainties, please refer to the "Risk Factor" section of Danone's Registration Document (the current version of which is available on www.danone.com).
- Subject to regulatory requirements, Danone does not undertake to publicly update or revise any of these forward-looking statements. This document does not constitute an offer to sell, or a solicitation of an offer to buy Danone securities.
- All references in this presentation to "Like-for-like (LFL) New Danone" changes, recurring operating income, recurring operating margin, recurring net income, recurring income tax rate, Recurring EPS, Yakult Transaction Impact, free cash flow and net financial debt correspond to financial indicators not defined in IFRS. Their definitions, their reconciliation with financial statements and IAS29 accounting treatment for Argentina are included in the Q3 sales press release issued on October 17th, 2018. Q1, Q2 and H1 2017 reported figures have been restated for IFRS 15. Indicators ROIC and Net Debt / EBITDA are defined on page 64 of Danone's 2017 registration document
- Due to rounding, the sum of values presented in this document may differ from totals as reported. Such differences are not material.